

# DC → DC SWITCHING POWER SUPPLY

# **DDP1180D SERIES**

## All the patents are held accountable counterfeiting.

**Features** 





## **Green Power**

- Standard/Din Rail Mounting Dual Purpose, meet EU EN 43880 installation dimension standard 4SU
- Width only 70mm(4SU)
- -20~+70°C wide working temperature, optional -40 °C
- No minimum load required
  DC output adjustable(±10%)
- Can be installed on din rail TS-35/7.5 or 15
- Protections: Short circuit / Overload / Over voltage / Input reverse polarity / Input under voltage protection
- 4KVdc I/O isolation (Reinforced isolation)
- 3 years warranty

DIMENSIONS:55.2(H)\*90.7(D)\*70(W)mm WEIGHTS: 254g

## **Detail specifications**

MODEL DDP1180D		B-24	B-48	C-24	C-48
OUTPUT	DC voltage	24V	48V	24V	48V
	Rated Current	7.5A	3.75A	7.5A	3.75A
	Current Range	0~7.5A	0~3.75A	0~7.5A	0~3.75A
	Rated Power	180W	180W	180W	180W
	Ripple&Noise(max.)	80mVp-p	100mVp-p	80mVp-p	100mVp-p
	Voltage Adj. Range	21.6~26.4V	43.2~52.8V	21.6~26.4V	43.2~52.8V
	Voltage Tolerance	±1.0%	±1.0%	±1.0%	±1.0%
	Line Regulation	±0.5%	±0.5%	±0.5%	±0.5%
	Load Regulation	±1.0%	±1.0%	±1.0%	±1.0%
	Setup, Rise Time	500ms, 60ms@24Vdc		500ms, 60ms@48Vdc	
	Hold Up Time(Typ.)	Meet S1 level 6ms (full load), meet S2 level 10ms (70% load).		Meet S1 level 6ms (full load), meet S2 level 10ms (60% load).	
	Voltage Range	16.8~33.6Vdc		33.6~67.2Vdc	
	Efficiency(Typ.)	85%	89%	89%	90%
INPUT	DC Current(Typ.)	9A@24Vdc		5A@48Vdc	
	Inrush Current(Typ.)	2.5A@24Vdc		2.5A@48Vdc	
PROTECTION	Overload	105~135% rated output power.			
		Protection type: Recovers automatically after fault condition is removed.			
	Over Voltage	28.8~33.6V	56.7~67.2V	28.8~33.6V	56.7~67.2V
		Protection type: Recovers automatically after fault condition is removed.			
	Reverse Polarity	By internal MOSFET, no damage, recovers automatically after fault condition removed.			
	Under Voltage Lockout	24Vin: Power ON ≥ 16.8V, OFF ≤ 16.5V 48Vin: Power ON ≥ 33.6V, OFF ≤ 33V			



## DC → DC SWITCHING POWER SUPPLY

# **DDP1180D SERIES**

### All the patents are held accountable counterfeiting.

#### **CE Standards**

EN 55032, EN 61000-3-3, (EN 61000-4-2, EN 61000-4-3, EN 61000-4-4, EN 61000-4-5, EN 61000-4-6, EN 61000-4-8), IEC 62368-1(LVD), Heavy Industry level, criteria A

### Safety Standards

**UL 508** Reference

CE Marking

#### **Environments**

**Operating Temperature** -20 ~ 70°C, Ambient **Operating Humidity** 20 ~ 90% RH, No Condensing Storage Temperature -20 ~ 85°C, Ambient Vibration 2G, 10~500Hz, 3 axes

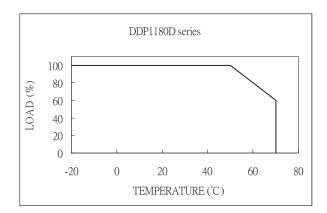
#### NOTE

- Each output can provide up to maximum load, but total load can not exceed rated output power.
- 2. Line regulation is measured from low line to high line at rated load.
- 3. Load regulation is measured from 20% to 100% of rated load at 24VDC/48VDC input.
- 4. Ripple & Noise are measured with 20MHz oscilloscope at 24VDC/48VDC by using a 20cm long 12" twisted pair-wire with a 0.1uF/630V metal capacitor & a 47uF electrolytic capacitor parallel on the test point.

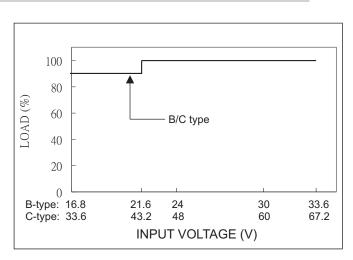
Design

- 5. Efficiency is measured at rated load and 24VDC/48VDC input.
- 6. Hold-up time is measured at rated load and 24VDC/48VDC input.
- 7. Output Voltage Adjustable is measured on 5% of rated load.
- 8. When placing an order, model name is composed of "series name" and "model name on top of the specification form". For example, model name of B-24 of the order on top of the specification form is DDP1180DB-24.
- 9. Reign Power reserve the right to change specifications at any time without notice.

### **Derating Curve**



### **Output Derating VS Input Voltage**



WEB: http://www.gpsmps.com/ E-mail: sale@gpsmps.com

Tel: 0086-755-29769042 +86 13410894308

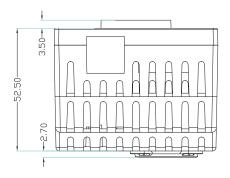


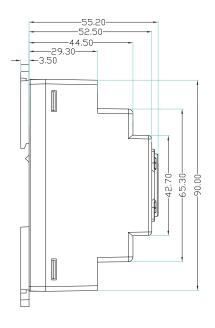
## DC → DC SWITCHING POWER SUPPLY

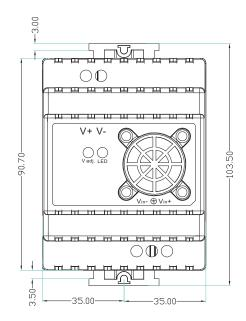
**DDP1180D SERIES** 

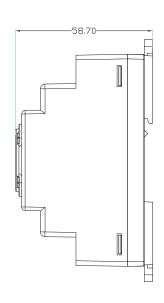
### All the patents are held accountable counterfeiting.

### **Mechanical Details**









#### CASE NO.: DLP1220D

**UNIT: mm** 

**DIMENSION:** 55.2(H)\*90.7(D)\*35(W)

MATERIAL : PLASTIĆ COLOR : BLACK

## Panel Designation

Symbol	Description
Vin-	DC Negative Input Terminal
V <sub>in</sub> +	DC Positive Input Terminal
<b>(</b>	Grounding (Earth)
V-	DC Negative Output Terminal
V+	DC Positive Output Terminal
LED	Green LED Indicator
V adj.	Potentiometer For Output Voltage

WEB: http://www.gpsmps.com/ E-mail: sale@gpsmps.com

Tel: 0086-755-29769042 +86 13410894308